Regional Showcase- East Region

June 9, 2022

Presenters: Dr. Toni M. Dinkins, Regional Superintendent, Office of School Administration Erik Conner, Principal, Humboldt Park School Dr. Keith P. Posley, Superintendent

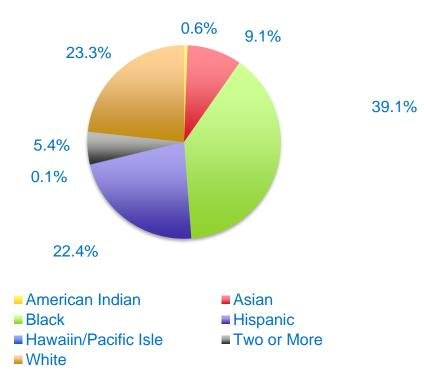
5 Priorities for Success





East Region – Current Demographics

- 10,136 Students
- 24 Schools
- 11.9% English Language Learners
- 19.7% Special Education
- 73.1% Economically Disadvantaged





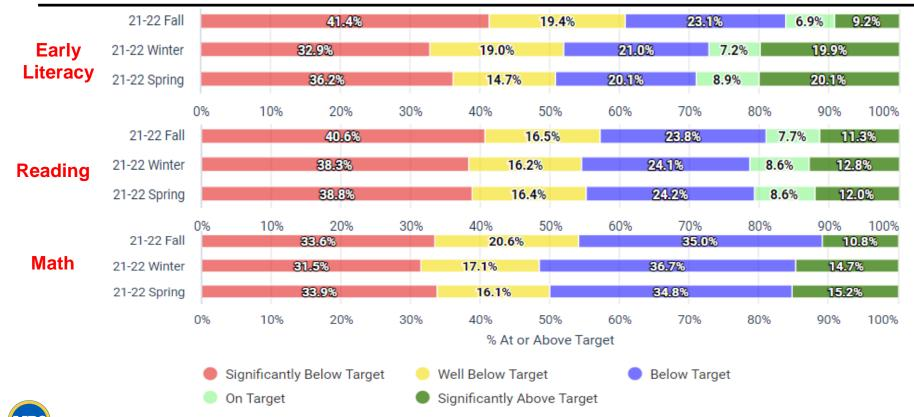
State Report Cards 2020-21

Bay View Montessori School	85.5	Significantly Exceeds Expectations	Siefert Elementary	62.4	Meets Expectations
Maryland Montessori	83.8	Significantly Exceeds Expectations	Trowbridge Street School of Great Lakes Studies	61.0	Meets Expectations
Milwaukee Parkside School	81.6	Exceeds Expectations	Holmes Elementary	60.7	Meets Expectations
Fernwood Montessori	76.4	Exceeds Expectations	Gaenslen Elementary	58.8	Meets Expectations
Cooper Elementary	76.2	Exceeds Expectations	Hartford Avenue Elementary	58.5	Meets Expectations
IDEAL	76.1	Exceeds Expectations	Clement Avenue Elementary	58.3	Meets Expectations
Whittier Elementary	74.1	Exceeds Expectations	Brown Street Academy	55.7	Meets Few Expectations
Carver Academy	72.9	Exceeds Expectations	Cass Street Elementary	53.2	Meets Few Expectations
Milwaukee Academy of Chinese Language	70.8	Exceeds Expectations	Fratney Elementary	51.4	Meets Few Expectations
Burdick Elementary	70.4	Exceeds Expectations	Riverwest Elementary	51.1	Meets Few Expectations
Victory Elementary	69.0	Meets Expectations	Elm Creative Arts Elementary	33.2	Fails to Meet Expectations
Humboldt Park Elementary	67.9	Meets Expectations	Garland Elementary	AR	Alternate Rating - Needs Improvement



Due to the COVID-19 pandemic, please use caution when interpreting scores and ratings. Careful review of the detailed data on all pages is encouraged. Also, see https://dpi.wi.gov/accountability/resources.

East Region Star Data Fall to Spring



Humboldt Park K-8 School Vision

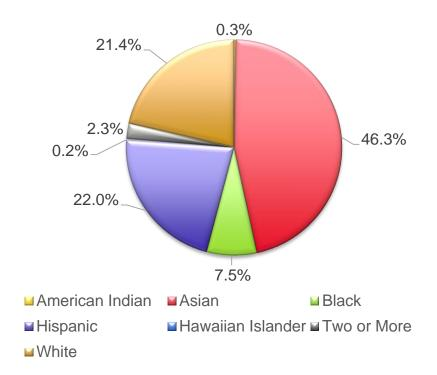
"We envision offering a differentiated academic and social emotional educational program where staff works with diverse learners and families to create hard working, persevering individuals who can work with others to continuously grow and navigate a path towards lifelong learning."





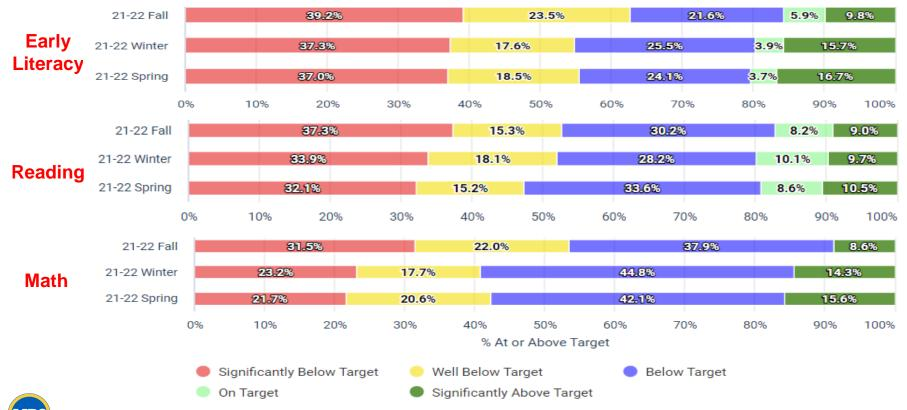
Humboldt Park K-8 School – Current Demographics

- 574 Students
- 44.3% English Language Learners
- 17.2% Special Education
- 80.7% Economically Disadvantaged





Humboldt Park School Star Data Fall to Spring



Humboldt Park K-8 School Programming

- Environmental Club for students interested in environmental advocacy and awareness
- Science thematic lessons and STEM-based programming
- Project-based learning
- Team Sports: Flag Football, Basketball, Soccer, Volleyball and Cross Country
- Community Partnership with Catholic Charities to support our Refugee population



© 2022 Milwaukee Public Schools

q



Humboldt Park K-8 School Points of Pride

- iReady Regional Competition East Region Champions for February, March and April
- 4th and 5th Grade students were winners of the 2022 FLUOR Engineering Challenge
- MPS Spelling Bee winners in the grade 3 -5 and 6-8 categories. Joseph Lanaghan-Grade 4, Rachel Lar-Grade 6, Peace Peter-Grade 7, and Rojinah Faruk-Grade 8
- HPS Student Council raised \$1000 to make a charitable donation to the Combined Giving Campaign





East Region Opportunities for Growth

- Increase attendance rates
- Expand student enrollment efforts
- Create more opportunities to provide feedback to staff
- Focus on academic achievement through rigor
- Improve climate and culture





Thank you.



Dr. Keith P. Posley, *Superintendent* © 2022 Milwaukee Public Schools • 12

