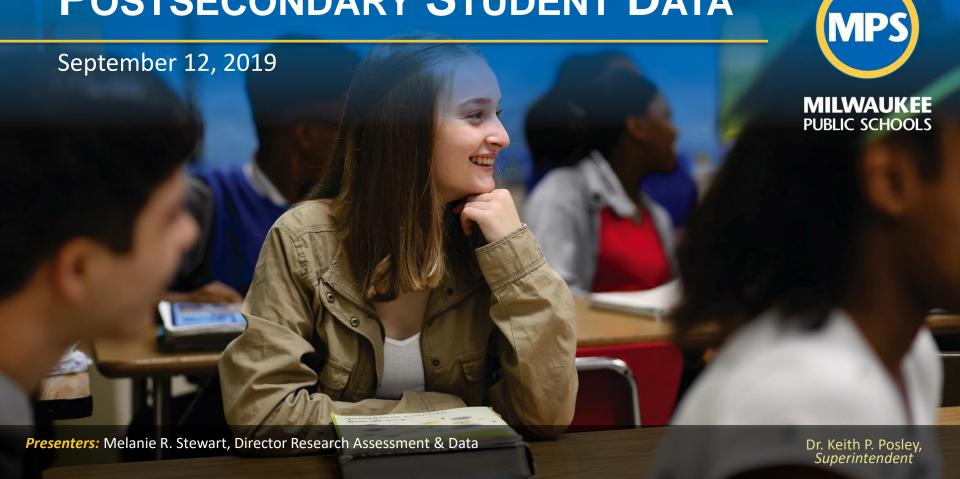
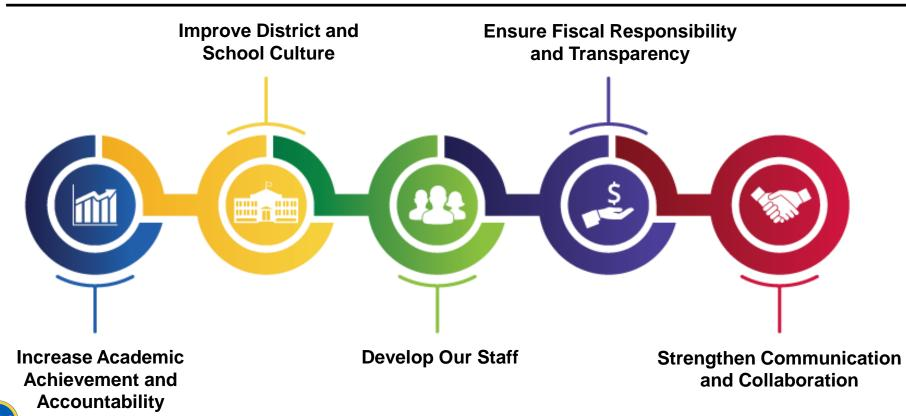
POSTSECONDARY STUDENT DATA



FIVE PRIORITIES FOR SUCCESS



National Student Clearinghouse

 Provides the national source of education verification and student outcomes research for over 25 years.

 National Student Clearinghouse provides data about post-secondary enrollment and graduation from 3,600 colleges and universities.



National Student Clearinghouse

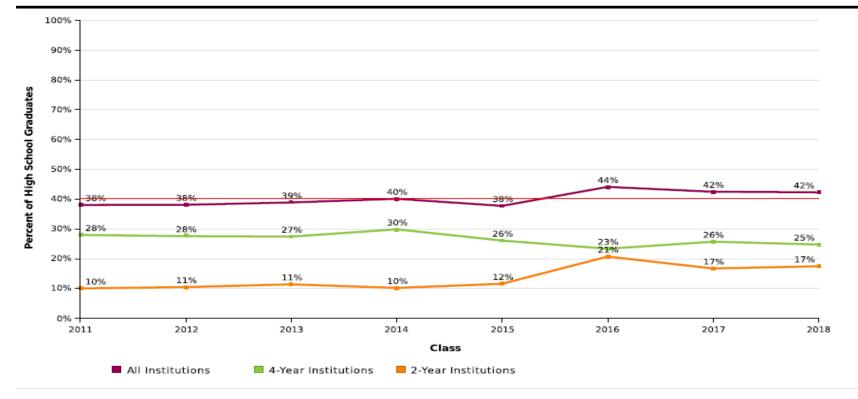
The Data Resources:

- NSC works with over 11,000 high schools representing nearly 60% of high school students.
- 97%, or 19.5 million, of currently enrolled postsecondary students (99% of all public and private institutions) are part of the database.

Over 94% of all degrees awarded in the U.S. are tracked.



Percent of 2018 Graduates Enrolled in Fall Immediately After Graduation





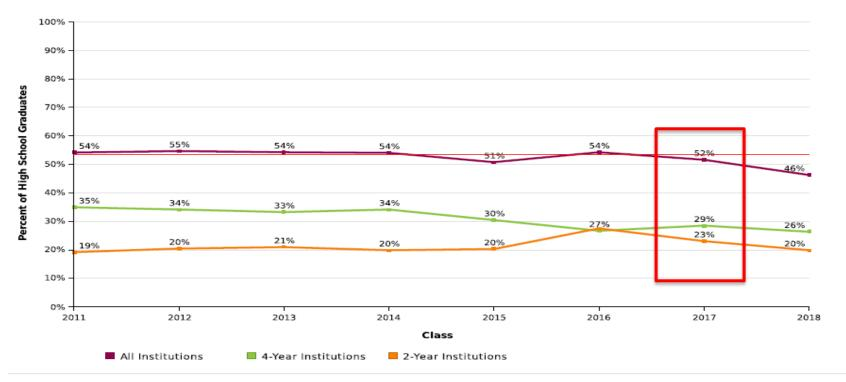
Percent of 2018 Graduates Enrolled Anytime in the First Year After Graduation





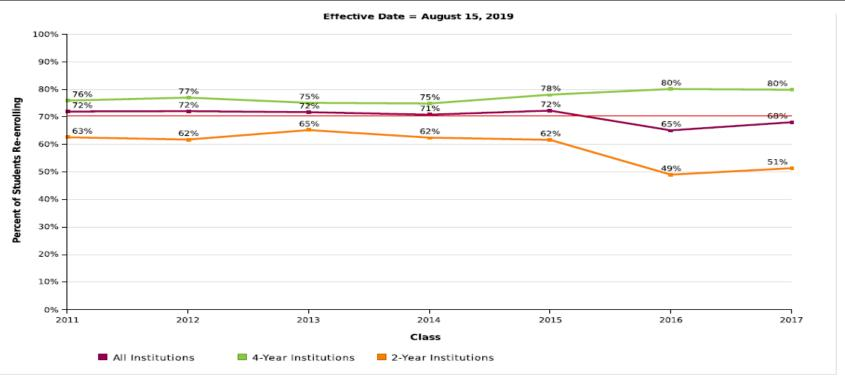


Percent of 2017 Graduates Enrolled Anytime in the Two Years After Graduation



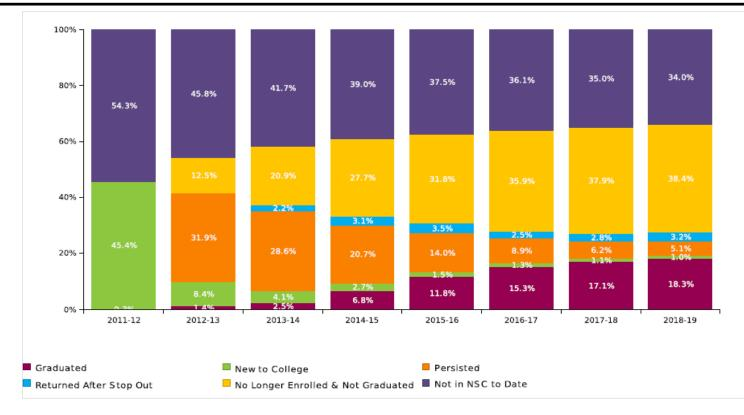


Persistence





Class of 2011





2018 Graduates Enrolled by School

	2018	Number of Students	Percentage of Students		2018	Number of Students	Percentage of
MILWAUKEE PUBLIC HIGH SCHOOLS	Graduates	Enrolled	Enrolled	MILWAUKEE PUBLIC HIGH SCHOOLS	Graduates		Students Enrolled
Alliance High School	58	11	19%	Milw. County Youth Education Center	*	*	*
Assata High School	22	*	*	Milw. High School of the Arts	187	104	56%
Audubon High School	70	33	47%	Milw. School of Languages	Milw. School of Languages 114		61%
Banner Preparatory High School	14	*	*	Marshall High School	196	62	32%
Barack Obama School of Career & Technical							
Education	75	14	19%	North Division Charter High School	67	17	25%
Bay View High School	139	60	43%	NOVA Middle & High School	26	*	*
Bradley Technology & Trade High School	174	67	39%	Nova Tech	18	*	*
Carmen H.S. of Science & Technology (Northwest)	53	39	74%	Project Stay	59	11	19%
Carmen H.S. of Science & Technology (South)	63	46	73%	Pulaski High School	155	35	23%
Grandview High School	47	*	*	Reagan College Preparatory High School	288	218	76%
Groppi High School	39	*	*	Riverside University High School	296	174	59%
Hamilton High School	354	105	30%	Shalom High School	22	*	*
Hmong American Peace Academy	64	48	75%	South Accelerated	23	*	*
King, Rufus High School	345	243	70%	South Division High School	195	58	30%
Lad Lake Synergy	11	*	*	Transition High School	114	*	*
M.A.T.C. Emerging Scholars Program	13	*	*	Vincent Accelerated 9		*	*
MacDowell Montessori School	29	17	59%	Vincent High School	156	59	38%
Madison Academic (JMAC)	192	56	29%	Washington H.S. of Information Technology	122	29	24%
Meir	98	66	67%	WI Conservatory/Lifelong Learning	40	11	28%
Milw. Community Cyber High School	86	15	17%				

Most Common Institutions of Enrollment in the Fall Immediately following High School Graduation for All Classes by Number of Students

Name	Rank	State	Level	Туре	Total
MILWAUKEE AREA TECH COLLEGE	1	WI	2-year	Public	3,220
UNIVERSITY OF WISCONSIN - MILWAUKEE	2	WI	4-year	Public	2,119
UNIVERSITY OF WISCONSIN - MADISON	3	WI	4-year	Public	580
UNIVERSITY OF WISCONSIN - WHITEWATER	4	WI	4-year	Public	444
ALVERNO COLLEGE	5	WI	4-year	Private	399
BRYANT & STRATTON COLLEGE - MILWAUKEE EAST	6	WI	4-year	Private	369
MARQUETTE UNIVERSITY	7	WI	4-year	Private	339
MOUNT MARY UNIVERSITY	8	WI	4-year	Private	316
UNIVERSITY OF WISCONSIN - OSHKOSH	9	WI	4-year	Public	249
UNIVERSITY OF WISCONSIN - PARKSIDE	10	WI	4-year	Public	214
UNIVERSITY OF WISCONSIN - STEVENS POINT	11	WI	4-year	Public	192
BRYANT & STRATTON COLLEGE-BAYSHORE	12	WI	4-year	Private	170
CARDINAL STRITCH UNIVERSITY	13	WI	4-year	Private	160
CONCORDIA UNIVERSITY- WISCONSIN	14	WI	4-year	Private	144
UNIVERSITY OF WISCONSIN COLLEGES - WAUKESHA	15	WI	2-year	Public	131
LANE COLLEGE	16	TN	4-year	Private	101
MILWAUKEE SCHOOL OF ENGINEERING	17	WI	4-year	Private	101
WAUKESHA COUNTY TECHNICAL COLLEGE	18	WI	2-year	Public	87
UNIVERSITY OF WISCONSIN - LA CROSSE	19	WI	4-year	Public	81
UNIVERSITY OF WISCONSIN - PLATTEVILLE	20	WI	4-year	Public	79
MILWAUKEE INSTITUTE OF ART & DESIGN	21	WI	4-year	Private	71
BRYANT & STRATTON COLLEGE - MILWAUKEE WEST	22	WI	4-year	Private	69
CARROLL UNIVERSITY	23	WI	4-year	Private	65
UNIVERSITY OF MINNESOTA-TWIN CITIES UNDERGRADUATE	24	MN	4-year	Public	64
UNIVERSITY OF WISCONSIN - GREEN BAY	25	WI	4-year	Public	61

Next Steps

- Expect and support all students toward the goal of post-secondary readiness throughout their K-12 education.
- Succeed in the implementation of Ambitious Instruction 2.0 with fidelity to increase student achievement.
 - Ensure tier 1 instruction targets are met in early childhood education through grade 12.
- Continue relationships with post-secondary institutions and increase opportunities for students to engage in dual enrollment opportunities.
 - M³ Early College, transcripted credits, Early College Credit Program/Start College Now
- Improve access and expect students to take rigorous course work during high school.



Next Steps

- Share the National Student Clearinghouse data with a wider range of stakeholders (e.g. all high school teachers).
- Increase the number of Academic Career Planning activities for students.
 - Ninth grade visits to University of Wisconsin Milwaukee
 - Tenth grade visits to Milwaukee Area Technical College
 - Job Fair for students age 16 and older
 - Career Fair for students in grades 6-8
 - Career exploration through work-based learning experiences (e.g., youth apprenticeships, internships, job shadowing)
- Continue efforts to engage seniors in the completion of FAFSA, post-secondary applications, awareness of postsecondary options (e.g. Historically Black Colleges and University tours) and scholarship applications.



Thank you.

Presenters:

Melanie R. Stewart, Director Research, Assessment & Data



Dr. Keith P. Posley, Superintendent

