



Central Region Showcase

February 13, 2024

Dr. Keith P. Posley *Superintendent*





Presenters

Dr. Carletta Noland

Regional Superintendent

Dr. Jeremiah Holiday

Instructional Leadership Director

Ms. Regina Navejar *Principal*Starms Learning Centers

Five Priorities for Success

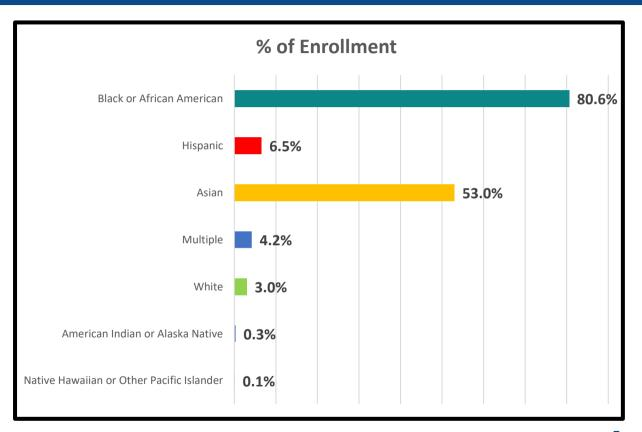


Central Region Schools

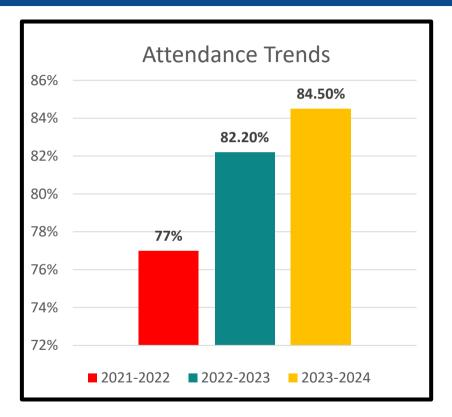
K-5 Schools	K-8 Schools	K-8 Academic Specialty Schools	K-5 Community Schools
 Clemens Jackson Neeskara Keefe Brown Street Siefert 	 Bethune Burbank Clarke Fifty-Third Franklin Hi-Mount Story LaFollette Metcalfe Starms Learning Centers Sherman Thurston Woods 	 Barbee Hawley Grant Gordon Starms EC French Immersion Marvin Pratt Andrew Douglas 	 Auer Hopkins- Lloyd Westside

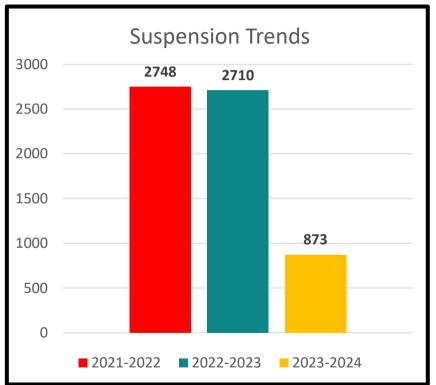
Central Region Demographics

- 8,059 Students
- 28 Schools
- 6.0% English Language Learners
- 21.2% Students with Disabilities
- 80.1% Economically Disadvantaged



Central Region Climate Data







Starms Early Childhood Center (ECC)

2616 W. Garfield Ave., Milwaukee, WI 53205 AM or PM K3; full-day K4 and K5 Before- and after-school care available

Learn More about Enrolling: Go to <u>ECC</u> or <u>DLC</u> Websites.

Starms Discovery Learning Center (DLC)

2035 N. 25th St., Milwaukee, WI 53205 Grades 1 – 8 Before- and after-school care available

Starms Learning Centers



Demographics

526 Students

- 294 Starms Early Childhood
- 232 Starms Discovery Learning Center

Students with Disabilities

- 26.5% Starms Early Childhood
- 25.9% Starms Discovery Learning Center

Economically Disadvantaged

- 83.3% Starms Early Childhood
- 89.7% Starms Discovery Learning Center

Student Race

- 89.9 % Black or African American
- 5.5% Hispanic
- 2.9% Multiple
- 1.0% White
- .08% Asian

Starms Learning Centers: Student Achievement

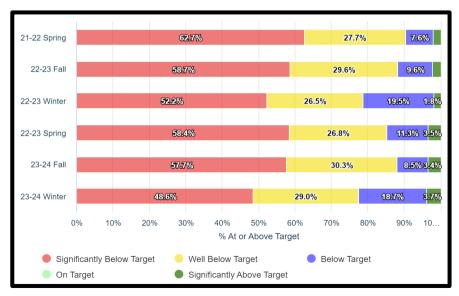
Early Literacy: 21-22 Compared to 23-24

- Decreased Sig. Below from 76.5% to 39.1% (-37.4%)
- Increased On Target to Sig. Above Target from 2.9% to 15.2% (+12.3%)



Math: 21-22 Compared to 23-24

- Decreased Sig. Below from 62.7% to 48.6% (-14.1%)
- Increased On Target to Sig. Above Target from 2.0% to 3.7% (+1.7%)



Starms Learning Centers: Educating the Whole Child

What the Data Tells Us

- Behavior Referrals Decreased: 1,241 in 2021-22 to 401 in 2023-24 (-840 fewer referrals)
- Suspensions Decreased from 19.8% 2021-22 to 3.8% in 2023-24 (-16%)
- Attendance Increased: 71.6% in 2020-21 to 86.4% (+14.8%)
- Increase in Early Literacy and Math Scores

Self-Actualization

Esteem

Love and Belonging

Safety Needs

Physiological Needs

Maslow's Hierarchy of Needs for Learning

Learning Occurs

Here







Thank You!