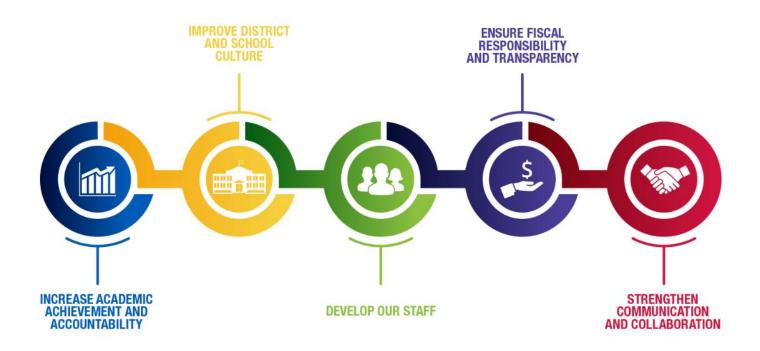


5 Priorities for Success

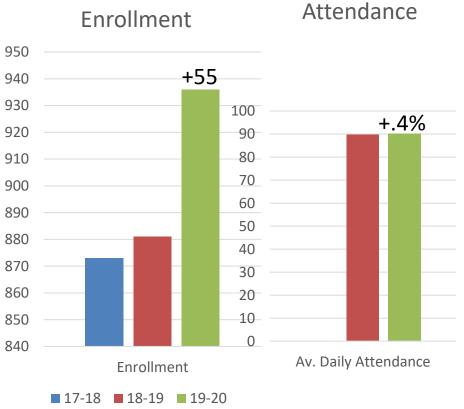




School Data



- English Learner population- 12.5%
- Students with disabilities-20%
- Economically disadvantaged 75%





Points of Pride

Creating a community

May to Sept Stability Sept to Sept Stability

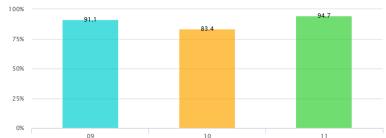
89.8%

84.7%

May to Sept Stability by Grade - 2018-2019 to 2019-2020

- -

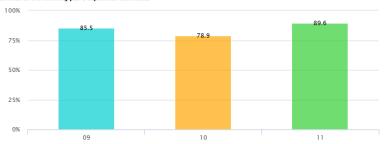
Stability Rate:The percentage of students enrolled (excluding the top grade) on the May count date of the first year that are still enrolled on the following year's September count date.



Sept to Sept Stability by Grade - 2018-2019 to 2019-2020



Stability Rate: The percentage of students enrolled (excluding the top grade) on the September count date of the first year that are still enrolled on the following year's September count date.



Office Discipline Referrals by Year





2015-2016 2016-2017 2017-2018 2018-2019 2019-2020



State Report Card Growth



Milwaukee High School of the Arts Milwaukee High School of the Arts Milwaukee | Public - All Students School Report Card | 2017-18 | Summary

Overall Accountability Ratings	Score
Significantly Exceeds	83-100
Expectations	****
Exceeds	73-82.9
Expectations	****
Meets	63-72.9
Expectations	****
Meets Few	53-62.9
Expectations	**☆☆☆
Fails to Meet	0-52.9
Evnectations	****

School Information	
Grades	9-12
School Type	High School
Enrollment	874
Percent Open Enrollment	2.4%
Race/Ethnicity	
American Indian or Alaskan Native	0.8%
Asian	9.5%
Black or African American	60.0%
Hispanic/Latino	17.3%
Native Hawaiian or Other Pacific Islands	PF 0.0%
White	10.9%
Two or More Races	1.6%
Student Groups	
Students with Disabilities	20.4%
Economically Disadvantaged	63.0%
Control Control	49.666

Priority Areas	School Max Score Score	9-12 9-12 State Max
Student Achievement	25.1/100	57.3/100
English Language Arts (ELA) Achievement	18.4/50	29.8/50
Mathematics Achievement	6.7/50	27.5/50
School Growth	NA/NA	NA/NA
English Language Arts (ELA) Growth	NA/NA	NA/NA
Mathematics Growth	NA/NA	NA/NA
Closing Gaps	69.3/100	67.7/100
English Language Arts (ELA) Achievement Gaps	14.6/25	17.4/25
Mathematics Achievement Gaps	16.2/25	17.5/25
Graduation Rate Gaps	38.5/50	32.8/50
On-Track and Postsecondary Readiness	88.1/100	90.5/100
Graduation Rate	88.1/100	90.5/100
Attendance Rate	NA/NA	NA/NA
3rd Grade English Language Arts (ELA) Achievement	NA/NA	NA/NA
8th Grade Mathematics Achievement	NA/NA	NA/NA

Priority Area Weights Percentage W	
Student Achievement	40.0%
School Growth	NA.
Closing Gaps	40.0%
On-Track and Postsecondary Readiness	20.0%

Note: For details about how weights are determined, see weighting calculator: https://oea-dpi.shimapos.io/overall_weighting_calculator/

Student Engagement Indicators	Total Deductions: -5	
Absenteeism Rate (goal <13%)	Goal not met: -5	
Dropout Rate (goal <6%)	Goal met: no deduction	

Test Destinienties Information

l	Includes Forward Exam (grades 3-8), ACT (grad				8 and 11)
	Group	ELA 1- Year	ELA 3- Year	Math 1- Year	Math 3- Year
П	All-Students Rate	98%	95.9%	97.5%	95.6%
lt	Lowest Subgroup Rate: Hispanic	93.5%	93,5%	93.5%	94.1%



FINAL - SECURE REPORT - NOT FOR PUBLIC RELEASE

Milwaukee High School of the Arts

Milwaukee | Public - All Students

School Report Card | 2018-19 | Summary



Overall Accountability Ratings	Score
Significantly Exceeds	83-100
Expectations	****
Exceeds	73-82.9
Expectations	****
Meets	63-72.9
Expectations	****
Meets Few	53-62.9
Expectations	****
Fails to Meet	0-52.9
Evnectations	****

School Information	
Grades	9-12
School Type H	igh School
Enrollment	884
Percent Open Enrollment	2.4%
Race/Ethnicity	
American Indian or Alaskan Native	0.8%
Asian	10.2%
Black or African American	55.9%
Hispanic/Latino	19.1%
Native Hawaiian or Other Pacific Islande	90.0%
White	11.2%
Two or More Races	2.8%
Student Groups	
Students with Disabilities	20.6%
Economically Disadvantaged	69.6%
English Learners	12.4%

Priority Areas	School Max Score Score	9-12 9-12 State Max
Student Achievement	22.6/100	59.8/100
English Language Arts (ELA) Achievement	16.2/50	31.1/50
Mathematics Achievement	6.4/50	28.7/50
School Growth	46.1/100	66.0/100
English Language Arts (ELA) Growth	32.1/50	33.0/50
Mathematics Growth	14.0/50	33.0/50
Closing Gaps	69.9/100	67.3/100
English Language Arts (ELA) Achievement Gaps	18.7/25	17.4/25
Mathematics Achievement Gaps	17.1/25	17.2/25
Graduation Rate Gaps	34.1/50	32.7/50
On-Track and Postsecondary Readiness	90.5/100	90.8/100
Graduation Rate	90.5/100	90.8/100
Attendance Rate	NA/NA	NA/NA
3rd Grade English Language Arts (ELA) Achievement	NA/NA	NA/NA
8th Grade Mathematics Achievement	NA/NA	NA/NA

Priority Area Weights	Percentage Weight
Student Achievement	5.3%
School Growth	48.0%
Closing Gaps	26.7%
On-Track and Postsecondary Readiness	20.0%

Note: For details about how weights are determined, see weighting calculator; https://oea-dpi.shimyappt.io/overall_weighting_calculator/_

Student Engagement Indicators	Total Deductions: -5	
Absenteeism Rate (goal <13%)	Goal not met: -5	
Dropout Rate (goal <6%)	Goal met: no deduction	

Test Participation Information
Includes Forward Exam (grades 3-8). ACT Aspire (9 and 10), ACT (11), and Dynamic Learning Maps (3-11)

Group

ELA 1- ELA 3- Math 1- Math 3Year Year Year Year Year Year Year

97.5%

94.0%

All-Students Rate

Lowest Subgroup Rate: Two or More



Freshman Academy

- Cohort model to support academic success and social transition
- 9th grade Professional Learning Community with high teacher investment
- Saturday academies 8 times per year
- Resulted in only two
 9th grade repeaters in 2019





Arts Based Education

- Continuing with the Arts majors in Visual Arts, Music, Dance, Theater and Creative Writing
- Arts are in demand for community performances
- Strong partnership with Wisconsin Conservatory for Music



Unique opportunities for students

- Introduction of TEALS program in Computer
 Science to expand Project Lead the Way (PLTW)
- PLTW connected to Visual Arts major
- English as a Second Language partnership with Milwaukee Academy of Chinese Language.

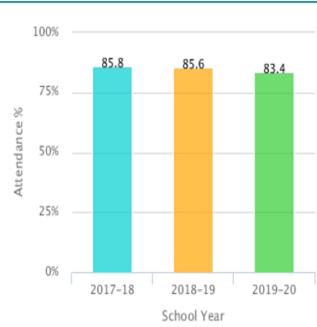




High School Region – Opportunities for Growth







Thank you!

