

Start. Stay. Succeed. Comienza. Quédate. Triunfa.

# **ACT Graduating Class 2017**

Darienne B. Driver, Ed.D., Superintendent of Schools Ruth Maegli, Chief Academic Officer Melanie Stewart, Ph.D., Director Student Performance & Improvement

**September 19, 2017** 

## ACT Graduate Data 2017

• ACT Graduating Class 2017 for the nation, state and district has been recently released.

 All Milwaukee Public School students have been taking ACT in their junior year since 2008, therefore we are able to look at our progress longitudinally.



## ACT Graduate Data 2017

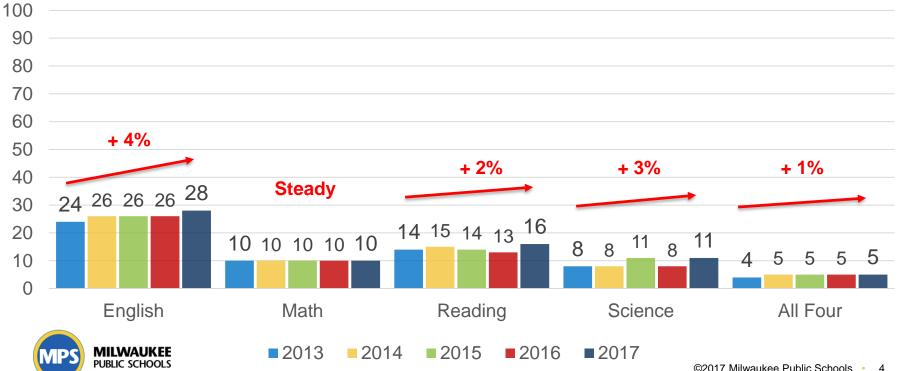
 This data represents all students who identified June 2017 as their graduation date

• This data also includes the graduates highest score

• This presentation highlights our gains and growth over the past five years

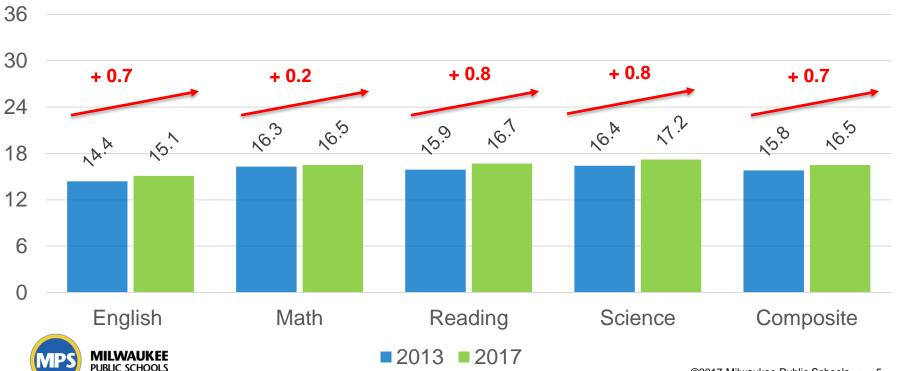


### **District: ACT Percent College Ready 2013-2017**

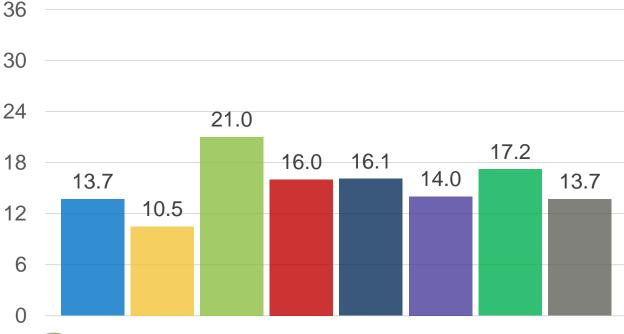


©2017 Milwaukee Public Schools

## District: ACT Average Scores 2013-2017



### **District: 2017 ACT English Scores by Race/Ethnicity**





Am. Indian/Alaska

White

Hispanic/Latinx

Asian

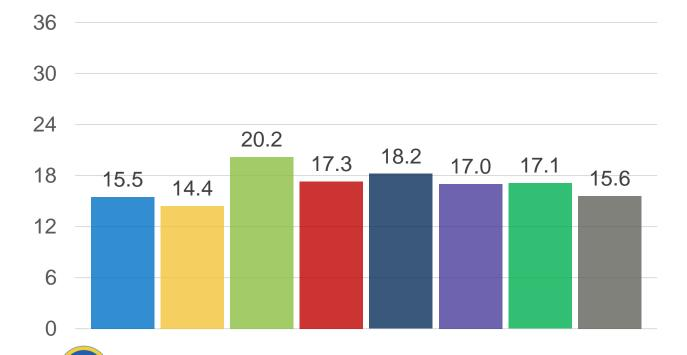
Hawaiian/Other Pacific

Two or More

No Response



### **District: 2017 ACT Math Scores by Race/Ethnicity**



MILWAUKEE PUBLIC SCHOOLS Black/African American

Am. Indian/Alaska

White

Hispanic/Latinx

Asian

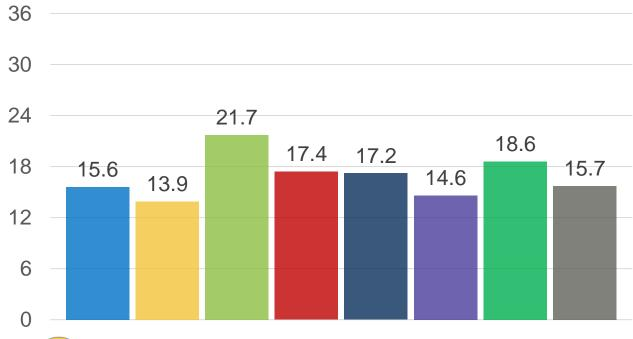
Hawaiian/Other Pacific

• 7

Two or More

No Response

### **District: 2017 ACT Reading Scores by Race/Ethnicity**





Black/African American

Hawaiian/Other Pacific

Am. Indian/Alaska

Hispanic/Latinx

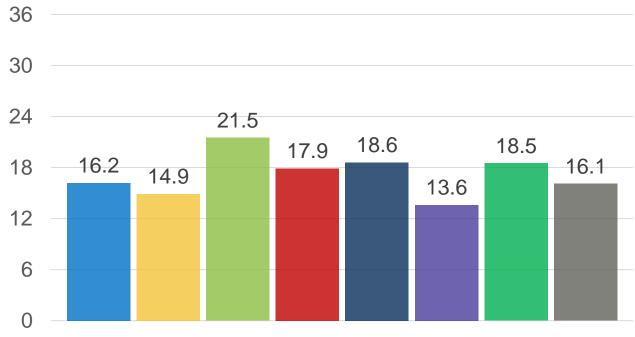
Two or More

■ No Response

White

Asian

### **District: 2017 ACT Science Scores by Race/Ethnicity**





Black/African American

Hawaiian/Other Pacific

Am. Indian/Alaska

Hispanic/Latinx

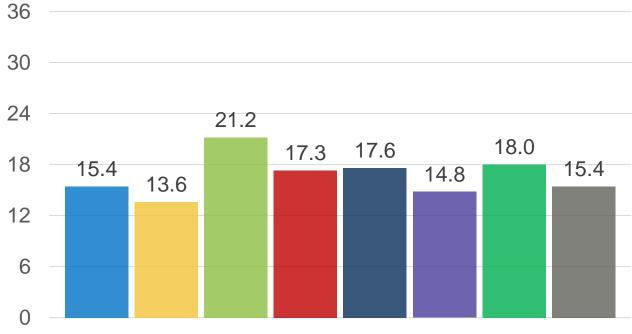
Two or More

■ No Response

White

Asian

### **District: 2017 ACT Composite Scores by Race/Ethnicity**





Am. Indian/Alaska

White

Hispanic/Latinx

Asian

Hawaiian/Other Pacific

Two or More

No Response



# **ACT Writing**

- Beginning in fall 2016, ACT reports Writing Test scores on a range of 2-12, with 12 being the highest possible score
- The Writing score is the average of the four writing domain scores (Ideas and Analysis, Development and Support, Organization, and Language Use and Conventions) which are also scored on a scale of 2-12



## **District: 2017 ACT Writing Scores**

#### Average ACT Writing Score by Race 6.6 6.3 6.4 6.1 6.1 6.1 6.1 5.9 5.7 5.7 5.5 5.2 5.1 5.1 5.0 4.5 All Students Black/African Hawaiian/Other Two or more Am. White Hispanic/Latinx Asian American Indian/Alaska Pacific

■ MPS ■ State



12

10

8

6

2

©2017 Milwaukee Public Schools • 12

# **Next Steps**

- Monitor and intervene using ACT Aspire data and Universal Screening data
- Provide ACT preparation programs for students
- Increase the number of students accessing advanced coursework



# **ACT Graduating Class 2017**

#### **Milwaukee Board of School Directors**

Mark Sain, District 1, President Larry Miller, District 5, Vice President Wendell J. Harris, Sr., District 2 Michael Bonds, Ph.D., District 3 Annie Woodward, District 4 Luis A. Báez (Tony), Ph.D., District 6 Paula Phillips, District 7 Carol Voss, District 8 Terrence Falk, At-Large

#### **MPS Senior Team**

Darienne B. Driver, Ed.D., Superintendent of Schools Gina Spang, P.E., Chief of Staff Tonya Adair, Chief Innovation & Information Officer Ruth Maegli, Chief Academic Officer Himanshu Parikh, Chief Human Resources Officer Keith Posley, Ed.D., Chief School Administration Officer Wendell Willis, Chief Operating Officer Sue Saller, Manager, Superintendent's Initiatives Ashley Lee, Special Assistant to the Superintendent

